



Intercept X: Reviewers Guide

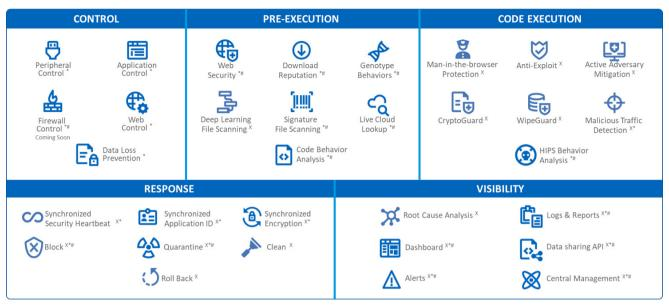
About this guide

Sophos Intercept X is the world's most comprehensive endpoint protection solution. Built to stop the widest range of attacks, Intercept X has been proven to prevent even the most advanced ransomware and malware by leveraging a unique combination of next-generation techniques. This includes the ability to detect never-before-seen malware with deep learning, stop ransomware with Sophos anti-ransomware technology, and deny attacker tools with signatureless exploit prevention. Intercept X also includes root cause analysis to provide insight into threats, and instant malware removal to ensure no attack remnants remain.

This reviewer's guide is designed to help you quickly install and test Sophos Intercept X as part of a trial evaluation. It guides you through signup, downloading, installing, and testing protection.

Intercept X provides anti-ransomware, anti-exploit, active adversary mitigations, deep learning predictive malware detection, root cause analysis, and remediation. Many of these features are not provided by traditional antivirus products and, where available, may require the deployment of additional agents and management platforms, extensive configuration, and significant management overhead.

Intercept X seamlessly integrates with Sophos Endpoint Protection to deliver all of this functionality in a single agent with a single management interface. Intercept X can also be used to supplement protection alongside alternate vendor products, such as antivirus. Unlike antivirus products, Intercept X does not register itself in the Windows Security Center and can be installed when antivirus is already in place.



The guide covers two deployment scenarios:

- 1. Sophos Intercept X and Sophos Endpoint Protection Advanced running on Windows 10
- 2. Sophos Intercept X running on Windows 10 with an alternate vendors antivirus product that has been registered in the Windows Security Center

[×] Intercept X

- * Endpoint Protection Advanced
- # Endpoint Protection Standard

Getting Started

Start your free 30 day trial by registering at https://secure2.sophos.com/en-us/products/intercept-x/free-trial.aspx

🚫 Intercept X	Features Tech Specs Free Trial How to Buy Get Pricing]
	ept X Free Trial new approach to endpoint security.	
Start your trial today. Your 30-day free trial includes: • Protects against patient-zero, zero-day, drive-by downloads; memory-resident attacks; and process breaches with anti-exploit technology • CryptoGuard protects against all forms of crypto- ransomware, preventing spontaneous malicious	Last Name *	
 encryption, and rolling back changes Provides detailed, forensic-level analysis of the root cause of attacks and how to prevent them in the future Includes Sophos Clean to eradicate the remains of any malware 	Business Email *	
e en manara	By submitting this form, you consent to be contacted about Sophos products and services from members of the Sophos group of companies and selected companies who partner with us to provide our products and services. Sophos is committed to safeguarding your privacy. If you want more information on how we collect and use your personal data. Blease read our privacy policy and cookie	

Once complete, in a few minutes you'll receive an email asking you to activate your account. You'll be guided through creating a password for Sophos Central.

Note: Sophos Central is the cloud-based administration platform used to configure and administer Sophos products.

One logged in to Sophos Central, you'll be asked to choose a product. For both deployment models, select **Endpoint Protection**.

SOPHOS	Your Web Gateway trial expires in a mean			Context Partyon to Buy License Details
Admin	Sophos Central Dash	Product Setup		Help = My User =
Overview	Gos a soughthat of your security presentation	Choose a product	below to get started.	Suptor Super Adver-
E Dashboard	Most-Recent Alerts			Verse All Aberts
Alacts	PROSE-REDENC PREFES	Endpoint Protection	(D) Mobile	
🖬 Logs & Reports	Consecutive Consecutive	Server Protection	S Wireless	See Report
11 People	Usage Summary	Server Protection	() miletess	See Report
C Devices	P	😣 Email Security	O Device Encryption	
Global Settings		😍 Web Gateway		
Protect Devices		Web Gateway		etty don't have any web stats to show.
n Histourts				all the cost will not support the second
Codpoint Protection		Ø loactive 2+ Months		
G Server Protection		3 Not Protected		
Moble				
Cocyption	Web Gateway Blocked Summary		See Report Email Security	
🔁 Web Gateway 🕨		•		
🕀 Wreless 🕨 🕨				
😔 Ernall Geteway	0			<u>e</u>
ones contan	O Total Risched	No blocks reported. Update your Web Gateway policy blocked data	to see	Set up Email Security to start protecting your computers and mobile devices.
Explore Products				Set Up Ernel Security

Now we can download the agent.

A	5
Y	Endpoint Protection
	Malware protection and more
	Install the agent on the computer you want to protect.
	▲ Download Complete Windows Installer
	▲ Download only Endpoint Advanced
	Download only Intercept X
	▲ Choose Components
	▲ Download macOS Installer
	Send Installers to Users

Deployment mode 1 – Sophos Intercept X running on Windows 10 with an alternate vendors antivirus product registered in the Windows Security Center

Select "Download Complete Windows Installer"

This will download a combined installer for Sophos Intercept X and Sophos Endpoint Protection. Both products leverage the same core agent for communication with Sophos Central and will be configured with the default protection policies.

Deployment mode 2 - Sophos Intercept X and Sophos Endpoint Protection running on Windows 10

Select "Download only Intercept X"

This will download the Intercept X agent installer to your workstation. You can install Intercept X on any workstations you wish to use during your trial evaluation. Each workstation will register directly with Sophos Central and be configured with the default protection policies.

Copy the downloaded installer to your target workstation and execute it. The agent will register itself with Sophos Central, automatically downloading the required components and configuration. You may be prompted to restart your workstation following the installation.

You can review and adjust your policy configuration from within Sophos Central. Click **Endpoint Protection** in the **My Products** panel on the left-hand side to enter the Endpoint Protection Dashboard. From within here, you can review and amend policy settings.

SOPHOS CENTRAL Admin				
Endpoint Protection				
ANALYZE				
Dashboard				
\land Root Cause Analysis				
🗐 Logs & Reports				
MANAGE PROTECTION				
ᆚ People				
Computers				
CONFIGURE				
🤣 Policies				
Settings				
▲ Protect Devices				
SOPHOS CENTRAL				
• Explore Products				

Sophos Tester tool

To help demonstrate some of the capabilities of Intercept X, we have created a tool that will invoke some of the techniques an attacker may use. The tool does not contain malware or perform any malicious actions on the machine. The techniques it invokes will be detected by Intercept X to demonstrate its detection, alert, and response capability. The tool can be downloaded from https://community.sophos.com/cfs-file/__key/widgetcontainerfiles /3fc3f82483d14ec485ef92e206116d49-g-W81jjQdx00G94SmYNXfjPQ-page-1home/ SophosTesterv3212.zip

Testing anti-ransomware

Businesses large and small are under threat from increasingly aggressive and brutal ransomware attacks. Loss of access to critical files, followed by a demand for payment, can cause massive disruption to an organization's productivity.

The proven CryptoGuard capabilities in Sophos Intercept X block ransomware – including Wanna and Petya variants – as soon as it attempts to encrypt your files, rolling back encrypted files to their original state.

To validate the CryptoGuard technology, open the Sophos Tester tool, select Dummy application target, Ransomware, Locky, and then Execute. This will simulate the behaviour of a variant of the Locky ransomware. The test tool will attempt to encrypt some sample RTF files. Intercept X CryptoGuard technology detects the threat and prevents any malicious impact of the ransomware.

On the users desktop a toast notification will appear, informing the user that ransomware has been blocked.



The administrator will receive an email to inform of the detection and block.

do-not-reply@central.sophos.com [HIGH] Alert for Sophos Central: We detected ransomware

This email alert was generated by Sophos Central. Do not reply to this email.



Sophos Central Event Details for Sophos Inc.

What happened: We detected ransomware trying to encrypt files.

Where it happened: WIN10

Path: C:\Users\IEUser\Desktop\SophosTester.exe

What was detected: CryptoGuard

User associated with device: WIN10\IEUser

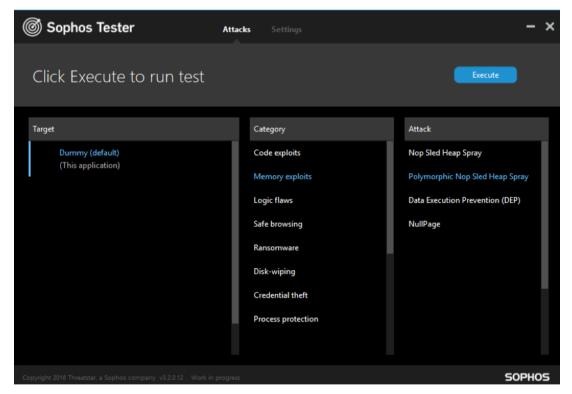
How severe it is: High

What Sophos has done so far: We have blocked the ransomware's file-

Testing anti-exploit & active adversary mitigations active adversary mitigations

Exploits are one of the main techniques used by cybercriminals to silently infect and spread malware. They take advantage of weaknesses in legitimate software products like Flash and Microsoft Office to infect computers for their criminal ends. A single exploit can be used by a myriad of malware, all with a different, nefarious purpose. Antivirus solutions focus on stopping the malware that uses the exploit as a delivery vehicle, rather stopping the exploits themselves. They go after the payloads that an attacker detonates, but not the underlying way they got inside the 'building'. While there are millions of different pieces of malware in existence, attackers only use tens of different techniques to exploit software vulnerabilities. By blocking these exploit techniques, you can stop an attack before it gets started.

To test this, launch the Sophos tester tool. Select the Dummy application target, Memory exploits, and Polymorphic Nop Sled Heap Spray as shown. This is an example of a technique that may be used in an attack. Click **Execute**.



Intercept X will stop the technique and alert the user. Alert information will also be logged and sent to the Sophos Central console.

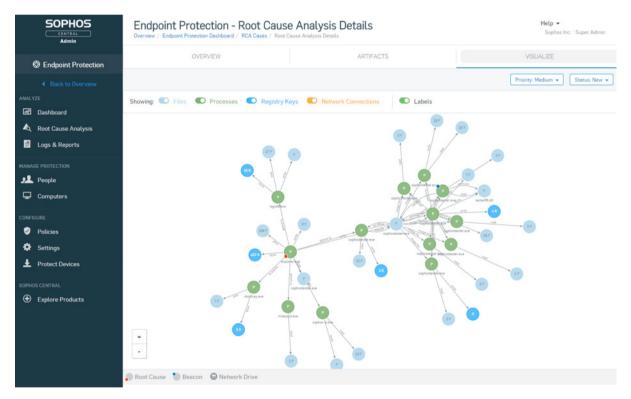
Root Caue Analysis

Sophos Central https://central.sophos.com is the unified console for managing your Sophos products. It gives you one place to manage your endpoint, mobile, encryption, web, email, server, and wireless security. It's also the place where you will find policy controls, alerts and root cause analysis.

Most-Recent Alerts

9 [Dec 7, 2017 5:07 PM	We prevented credential theft in Sophos Tester
------------	---------------------	--

From the left navigation menu select **Endpoint Protection**, **Root Cause Analysis**. Your most recent alerts with root cause analysis cases will be shown. From here you will be able to investigate security incidents, see the root cause, see what files and artefacts were involved and visualise the incident.



Concluding your trial

If you choose to purchase the software, you can continue to use the same Sophos Central account and will not need to redeploy any software. After your 30 day trail has concluded, your endpoints will no longer be protected.

Should you wish to trail any of the other product and services available through Sophos Central, you can activate a trial from within your existing account https://central.sophos.com/manage/central/products

United Kingdom and Worldwide Sales Tel: +44 (0)8447 671131 Email: sales@sophos.com

North American Sales Toll Free: 1-866-866-2802 Email: nasales@sophos.com Australia and New Zealand Sales Tel: +61 2 9409 9100 Email: sales@sophos.com.au

Asia Sales Tel: +65 62244168 Email: salesasia@sophos.com

SOPHOS

© Copyright 2018. Sophos Ltd. All rights reserved. Registered in England and Wales No. 2096520, The Pentagon, Abingdon Science Park, Abingdon, 0X14 3YP, UK Sophos is the registered trademark of Sophos Ltd. All other product and company names mentioned are trademarks or registered trademarks of their respective owners.